

May 31, 2019 Romspen Mortgage Investment Fund RIC100 on FundSERV



Romspen Mortgage Investment Fund (CAD\$)

RMIF Portfolio Size	\$2.7 Billion
# of Mortgages in RMIF	161
RMIF Yield (TTM) ¹	7.5%
Net Asset Value Per Unit	\$9.93
¹ Trailing Twelve Months based on a \$10.00/unit pric	e

About Romspen

With its origins in the mid-60's, Romspen is one of the largest non-bank commercial/industrial mortgage managers in Canada. The Romspen Mortgage Investment Fund has a portfolio of \$2.7 billion, and invests primarily in short-term commercial mortgages throughout North America. Our investors include high net worth individuals, family offices, foundations, endowments and pension plans.

Fund Objective

Romspen's investment mandate is capital preservation, strong absolute returns and performance consistency. Romspen's mortgage investments net annual returns over the past 25 years have ranged from 7.4% to 10.8% (average 9.2%), with consistent positive monthly performance.

Fund Details

Fund Manager	Romspen Investment Corporation			
Structure	Investment trust			
FundSERV Symbol	RIC100			
Minimum Investment	\$50,000 (FundSERV); \$150,000 (non FundSERV)			
Purchases	Monthly on the 1st of the month			
Distributions	Monthly on the 15th of the month ¹			
Redemption	Monthly on the 15th with 30 days notice ²			
Registered Plans	100% eligible			
Eligibility	Accredited Investors			
Fees	1%			
Early Redemption Fee	2% within the first year, no fee thereafter			
Fund Administrator	Romspen Investment Corporation			
Fund Auditor	KPMG LLP			
Legal Counsel	Gardiner Roberts LLP			
•				

¹first business day after the 15th if the15th occurs on a weekend or holiday

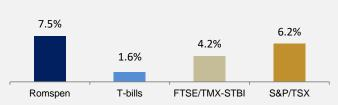
Performance Overview

Net Distribution %¹

	Jan	Feb	Mar	Apr	May	Jun	Jul	Aug	Sep	Oct	Nov	Dec	Annualized Compounded Net Returns
2019	0.6	0.6	0.6	0.6	0.6								7.5 ²
2018	0.6	0.6	0.6	0.6	0.6	0.6	0.6	0.6	0.6	0.6	0.6	0.7	7.5
2017	0.6	0.6	0.7	0.6	0.6	0.6	0.6	0.6	0.6	0.7	0.7	0.7	7.9
2016	0.6	0.7	0.6	0.6	0.7	0.6	0.7	0.6	0.6	0.6	0.7	0.7	8.0
2015	0.7	0.7	0.6	0.7	0.6	0.6	0.7	0.7	0.7	0.6	0.7	0.6	8.2
2014	0.6	0.6	0.6	0.7	0.6	0.6	0.6	0.6	0.6	0.6	0.7	0.7	7.8
2013	0.6	0.6	0.6	0.6	0.6	0.6	0.6	0.6	0.6	0.6	0.6	0.6	7.4
2012	0.7	0.6	0.6	0.6	0.7	0.6	0.6	0.6	0.6	0.6	0.6	0.6	7.7
2011	0.7	0.6	0.7	0.7	0.6	0.7	0.7	0.6	0.7	0.6	0.6	0.7	8.2
2010	0.7	0.7	0.7	0.7	0.7	0.7	0.7	0.7	0.7	0.7	0.7	0.7	8.7
2009	0.7	0.7	0.7	0.7	0.7	0.7	0.7	0.7	0.7	0.7	0.7	0.7	8.7
2008	0.8	8.0	0.9	0.8	0.8	8.0	0.8	8.0	8.0	8.0	0.7	0.7	9.9
2007	8.0	8.0	0.9	8.0	8.0	0.9	8.0	8.0	0.9	8.0	8.0	0.9	10.5
2006	0.8	8.0	8.0	8.0	8.0	8.0	8.0	0.9	0.8	8.0	0.8	1.0	10.3

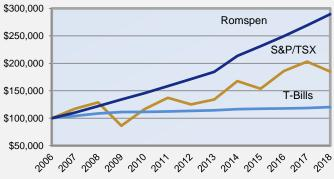
 $^{^{\}rm 1}$ Net distribution % is based on a \$10.00/unit price, assuming monthly distribution reinvestment

Growth of \$100,000 Invested in January 2006



Trailing 12 Months Performance

(May)



²subject to redemption provisions outlined in the offering memorandum

² Trailing Twelve Months

Recent Developments: Oakview Farms, Boudreaux Road, Spring, TX

Loan Amount: US \$4.6 million

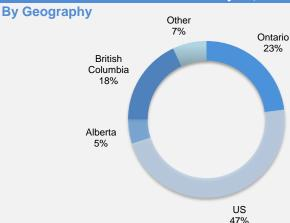
Term: 24 Months
Interest Rate: 12.5%

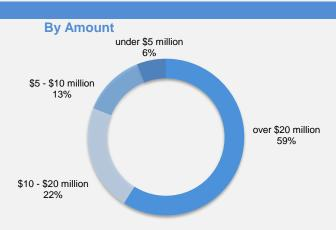
Interest Payment: Monthly

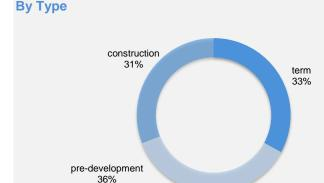
Romspen provided financing to allow the borrower to repay existing financing and to provide funds to finish 28 single-family lots in Spring Texas, a suburb of Houston. The site is located near The Woodlands, a community known as being one of the best places to live in Texas which is largley built-out with larger homes which command premium pricing.



RMIF Portfolio Allocation - As of May 31, 2019









Contact Information:

Investor Relations

Romspen Investment Corporation

investorrelations@romspen.com T: 416-928-5100

Notes:

Results shown are for Romspen Mortgage Investment Fund (the "Fund"), an Ontario trust, and are best efforts estimates, subject to confirmation at quarter end. Calculations of compound returns are net of Fund fees and expenses, and assume monthly reinvestment of distributions.

Market index information was obtained from publicly-available sources and is included to illustrate relative market performance for the periods indicated and not as a standard of comparison. The FTSE/TMX-STBI Short Term Bond Index (STBI) is a market capitalized weighted index of a diversified range of federal, provincial, municipal, and corporate bonds with term to maturity of between one and five years; T-bills refers to the 1 year average yield of Canadian three month Treasury Bills and seeks to track the investment results of liquid securities; and the S&P/TSX Composite Total Return Index is a market-capitalization-weighted index of approximately 250 of the largest publicly-traded companies in Canada by market value. These are unmanaged, broadly based indices which differ in numerous respects from the anticipated portfolio composition of the Fund, do not reflect any management fees and assume reinvestment of income.

This document is for informational purposes and is not an offer to sell or a solicitation to buy units of the Fund, nor does it constitute investment, financial or other advice. Prospective investors should contact

This document is for informational purposes and is not an offer to sell or a solicitation to buy units of the Fund, nor does it constitute investment, financial or other advice. Prospective investors should contact their own investment advisor. Information pertaining to the Fund is not to be construed as a public offering of securities in any jurisdiction of Canada. Information provided herein by third parties or publicly-available sites is believed to be reliable, but has not been independently verified. Romspen Investment Corporation ("Romspen") does not guarantee its accuracy or completeness and assumes no responsibility for any errors or omissions. The offering of units of the Fund is made on a private placement basis pursuant to the Fund's offering memorandum, nolly to those investors in certain jurisdictions of Canada who meet certain eligibility requirements under applicable securities legislation. Important information about the Fund, including statement of the Fund's investment objectives and important risk factors, is contained in the offering memorandum, a copy of which may be obtained from Romspen. Please read the offering memorandum carefully before investing. In the event of an inconsistency between this document and the offering memorandum, the provisions of the offering memorandum will prevail. The indicated rates of return are the historical rates of return for the periods indicated, are not necessarily indicative of future performance, and do not take income taxes into account. Actual results may vary, and will fluctuate from time to time. There is no guarantee that the full amount of the original investment Fund will be returned. This document may contain forward-looking statements about general economic factors which are not guarantees of future performance. Forward-looking statements involve inherent risk and uncertainties, so it is possible that predictions, forecasts, projections and other forward-looking statements will not be achieved. Prospective investors are cautioned not to place un